

FORZA 85

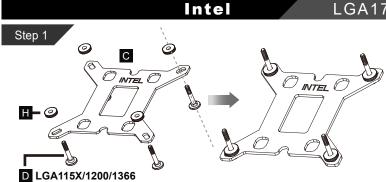
Specifications

Product Name	FORZA 85
CPU Socket	Intel Socket LGA 115X / 1366 / 1200 / 1700 / 2011 / 2066 (Core i3 / i5 / i7 / i9 CPU) AMD AM4 / FM2 / FM1 / AM3+ / AM3 / AM2+ / AM2 CPU

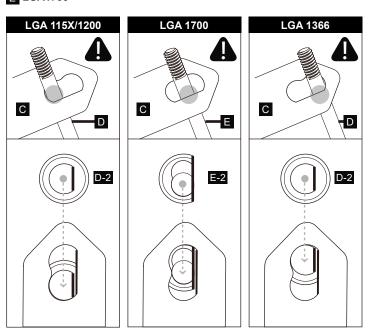
Heatsink	
CPU touched base	Copper base with nickel plated
Heat pipe diameter	6 mm
Heat pipe number	6 units
Heat pipe finish	Copper with nickel plated
Craftsmanship	Reflow
Dimension (WxDxH)	85 x 135 x 160mm
Weight	958 g
Weight Incl. Fan	1160g

Fans				
Fan Model	MHP120			
Dimensions (WxDxH)	120 x 120 x 25 mm			
Fan Speed	600-2000 RPM±200RPM			
Air Flow	82.48 CFM / 143.53 m3/h (± 10%)			
Air Pressure	4.24 mm H2O±10%			
Acoustic Noise	31.68 dB(A) (Max.)			
Rated Voltage	12 VDC			
Rated Current	0.23 A			
Power Consumption	2.76 W ± 10%			
Bearing Type	HDB Hydro Dynamic Bearing			
Cable Length	200 mm			
Connector & Control 4 Pin PWM				

A CPU Cooler B FAN x 1 C Back Plate (for INTEI) **Accessory Kit** Back Plate Screw x 4 (LGA1700) Back Plate Screw x 4 (LGA115X / 1200 / 1366) G Plastic Stand-off x 4 (For Both INTEL / AMD) F Screw for INTEL LGA2011 x 4 H Plastic Spacer x 4 Screw x 4 K Intel Bracket J Thumb Screw x 4 L AMD Bracket M Fan Clips x 4 (2 set) N Thermal Paste O Screwdriver



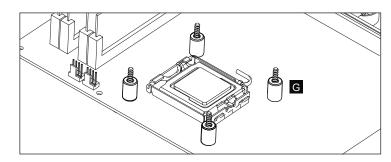
E LGA1700



LGA1700/1200/115X/1366

Step 2

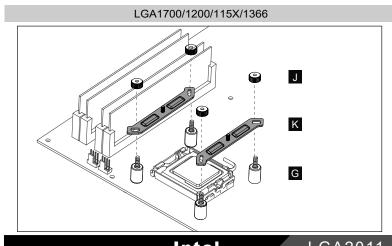
Caution: The supplied backplate will install over the motherboard's stock backplate, so the motherboard's stock backplate must not be taken off.

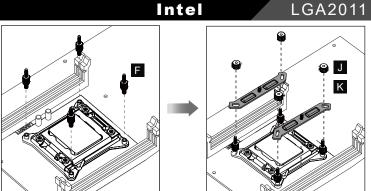


Intel

Step 3

LGA1700/1200/115X/1366 Step 4



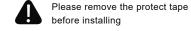


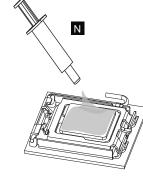
For LGA2011, screw the "Screw F" on the motherboard directly

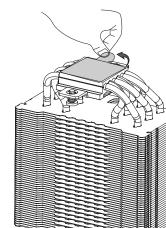
without the "Back Plate C"

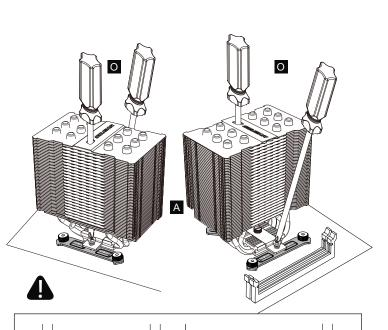
Caution: Applying too much thermal paste will lower heat conductivity and cooling performance!



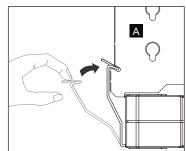




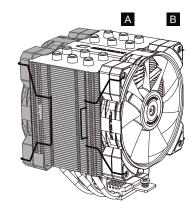




Step 6

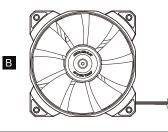


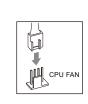
Attach the fan using the supplied steel clips for maximum cooling performance.



Forza 85 comes with an additional set of fan clips that allows for a second 120 mm fan of any brand to increase the heat dissipation efficiency of the Forza 85. To maximize the performance,we recommend a second COUGAR MHP 120 fan (sold separately).

Step 7





AMD

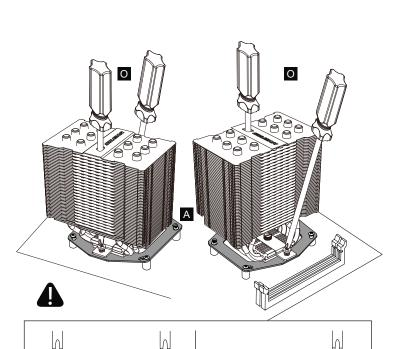
×

×

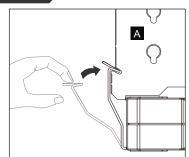
AMD AM4 / FM2 / FM1 / AM3+ / AM3 / AM2+ /AM2 CPU

0

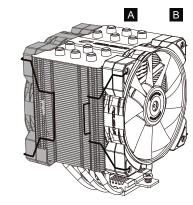
0



Step 6

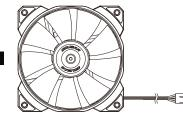


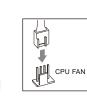
Attach the fan using the supplied steel clips for maximum cooling performance.

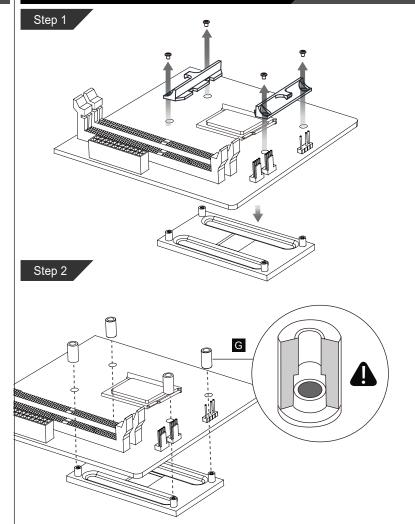


Forza 85 comes with an additional set of fan clips that allows for a second 120 mm fan of any brand to increase the heat dissipation efficiency of the Forza 85. To maximize the performance,we recommend a second COUGAR MHP 120 fan (sold separately).

Step 7







GLOBAL WARRANTY POLICY

WARRANTY PERIODS OF COUGAR GAMING DEVICES

Product : COUGAR FORZA 85 single tower air cooler Warranty : 2 Years

This warranty gives you specific legal rights. You may also have other rights granted under local law. These

WARRANTY AGREEMENT

- •If the product has defects in material or manufacture, COUGAR will provide product repair and replacement service within the warranty period.
 •Our warranty service is based on the date of the invoice or warranty card (must be affixed with the store
- If you lose the aforementioned evidence, we will apply the original shipping date of the product as the beginning date of warranty period. The shipping date will be identified by the product serial number(S/N).

CONDITIONS WHERE FREE MAINTENANCE IS NOT PROVIDED.

- •Any fault or damage caused by natural disasters (including storm, fire, flood, thunder, earthquake, etc). Any fault or damage caused by accidental factors and man-made reasons (including hit, scrape, crash, moving, compression, stain, corrosion, use of incurred on unsuitable voltage, computer virus, riot, misuse, malicious damage, etc).
- •Use in an improper operating environment (including high temperature, high humidity, water inflow, etc). Inability to provide the product warranty card, purchase receipt or invoice to prove the product is still within the warranty period and the shipping date of the product is out of warranty.
 The warranty card or product serial number has been altered or its number is hard to identify.
- •The warranty period has expired. •Any fault or damage caused by non-compliance with regulations stated on the user manual or improper, rough and careless treatment.
- •Any fault or damage caused by use of parts not certified by COUGAR original manufacturer. •The problem is caused by improper repair or adjustment by the buyer or any manufacturer without authorization from COUGAR.
- •The product is not acquired from an authorized distributor of the company or is acquired from illicit sources. Paper carton, instruction and other accessories are not warranted.

DISCLAIMERS

- COUGAR product is not authorized for use as critical components in life support device or for incorrect application software or malfunction of the product.
- application software of management and of the product.

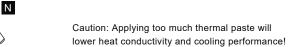
 **COUGAR is not liable for the death or damage of person or loss of property when product is using as, including but not limited to, medical equipment, military equipment, traffic equipment and disaster
- •COUGAR is not liable for any damages, expenses, lost data, lost revenues, lost savings, lost profits, or any incidental or consequential damages due to using defect product of COUGAR.

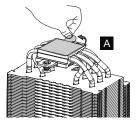
This manual was created by Compucase Enterprise and may not be completely or partially copied, passed

on, distributed or stored without written consent by Compucase Enterprise.

COUGAR® is a registered brand of Compucase Enterprise Other product and company names mentioned in this documentation may be brands or trademarks of their respective owners.

Computase Enterprise reserves the right to make changes concerning the contents of the manual and the technical data of the product without previous announcement.





Please remove the protect tape before installing

MANUFACTURER CONTACT

COUGAR USA Technical Service Tel: (833) 256-3778 Mail: rma@compucaseusa.com

Compucase Enterprise Co.,Ltd. No. 225, Lane 54, An Ho Road Sec. 2 Tainan, Taiwan, R.O.C Tel:+886-6-356-0606

Service E-Mail:service@cougargaming.com

Compucase Enterprise Co.,Ltd. All rights reserved.



ДАТА ИЗГОТОВЛЕНИЯ ПРОДУКЦИИ

год и месяц изготовления продукции указаны в серийном номере продукта (существует 2 способа определения даты изготовления, оба способа описаны ниже

После S/N: первые две цифры означают год, вторые две – месяц изготовления. Например, S/N: Н1702000001 означает, что товар был произведен в феврале 2017 года.

В После S/N: если указаны буквы, то две буквы представляют цифры из таблицы ниже, и означают год, последующие две цифры − месяц изготовления.

..... Например, S/N: D**AG02**REV/I000001 означает, что товар был произведен в феврале 2017 года.

Α	В	С	D	Е	F	G	Н	1	J
1	2	3	4	5	6	7	8	9	0

 Например AG = 17 = 2017 год

، يجب تركيب كل قطعة بحذر و بمكانها المناسب.

· من يقوم بعلمية التركيب الشخص المختص فقط. تعليمات التركيب و الأمان:

· عند التركيب أو التفكيك يجب التأكد من أن جميع الأسلاك مفصولة عن الكهرباء. ويجب اتخاذ الإحترازات اللازمة لمنع الصعق الكهرباني

• يجب إترتداء الملابس المناسبة أثناء تركيب/ تجميع الكمبيوتر.



www.cougargaming.com

facebook.com/cougargaming
youtube.com/COUGARGLOBAL