

powerstation plus mini powerstation plus XL

Made for Smartphones, Tablets,

& Other USB-C & USB Devices

USER MANUAL

Welcome

Thank you for purchasing the mophie powerstation plus mini, powerstation plus, or powerstation plus XL external battery with USB-C compatibility. Your powerstation plus battery is a compact yet powerful mobile charging solution for any USB-C equipped tablet, smartphone or other device. Now you will be able to travel great distances and be the master of your own destiny, no longer bound by the limitations of your device's internal battery or by having to bring a charging cable!

Package contains

- powerstation plus mini, powerstation plus, or powerstation plus XL external battery with USB-C compatibility
- USB-C to USB-A cable (powerstation plus and powerstation plus XL batteries only)
- Quick-start guide

Features

Here's a rundown of why your **powerstation** plus external battery is so great:

- Built-in USB-C charging cable the cable to charge your device is always with you.
- High-density, high-output universal battery charges USB-C devices at super-fast speeds:

- powerstation plus mini battery: 12W USB-C (2.4A/5V)
- powerstation plus/powerstation plus XL batteries: 18W USB-C PD (3A/5V or 2A/9V)
- Additional USB-A output port on powerstation plus and powerstation plus XL batteries (up to 15W fast charge with USB-C devices or up to 12W with other devices) is compatible with most USB devices, letting you charge your laptop and another device at the same time.
- Priority+ pass-through charging provides power to a charging USB-C device before the powerstation plus battery starts to recharge.
- Track battery power at a glance with the integrated four-light LED status indicator. You can keep tabs on charging status and current battery life. Know before you go!
- Rechargeable for over 500 full cycles.
 Our battery is built to last so you can do more, longer.
- mophie's smart adaptive charging technology identifies your connected device and always delivers the fastest, most efficient charging speeds available.
- Digital Power Management circuitry provides built-in short-circuit, overcharge and temperature protection. Safety First!

Compatibility

The mophie **powerstation** plus USB-C compatible external batteries feature a built-in USB-C cable (USB-C PD spec on **powerstation** plus and **powerstation** plus XL), so you're always ready to charge your USB-C equipped devices. The **powerstation** plus and **powerstation** plus XL batteries also have a USB-A port that is compatible with most popular smartphones, tablets and other USB devices.

 If you experience any issues with charging your particular device, ensure that your powerstation plus battery is fully charged and check the FAO section on this website.

As always, no matter what device you have, carefully read through the *Warning* section in this manual and in the quick-start guide included with your **powerstation** plus battery before using it.

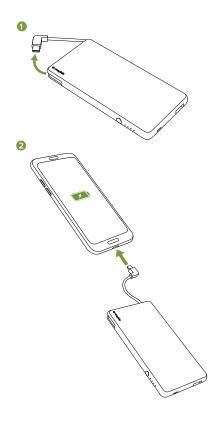
Charging your device using your powerstation plus battery

IMPORTANT: Before using your **powerstation** plus USB-C compatible battery for the first time, fully charge it (so that pressing the charge status button lights all 4 status LEDs).

Your **powerstation** plus battery features a built-in USB-C charging cable, so you're always ready to charge your USB-C equipped devices.

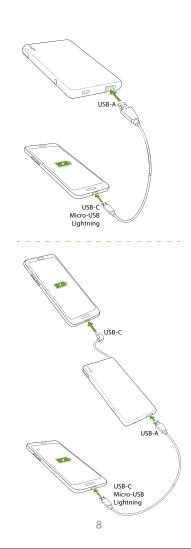
- The **powerstation** plus mini battery can charge USB-C devices at up to 12W (2.4A/5V).
- The powerstation plus and powerstation plus XL batteries can charge USB-C devices at USB-C Power Delivery spec — up to 3A/5V or up to 18W (2A/9V).

- 1. Pull out the USB-C charging cable from the side of the **powerstation** plus battery as shown below.
- 2. Connect the charging cable to your device's charging port. Charging will begin automatically.



powerstation plus and powerstation plus XL batteries

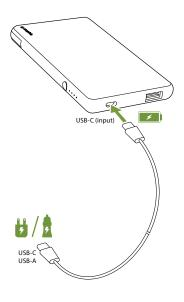
powerstation plus and powerstation plus XL battery models have an additional USB-A port (up to 15W fast charge with USB-C devices or up to 12W with other devices) that lets you charge a second device. (You can charge two devices at the same time.) Connect the USB cable included with your device to the battery's USB-A port and to your device. Charging will begin automatically.



Recharging your powerstation plus battery

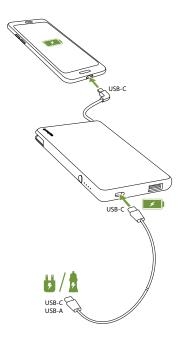
To charge your **powerstation** plus USB-C compatible battery, use the supplied USB-C to USB-A cable (**powerstation** plus and **powerstation** plus XL batteries only) or the cable supplied with your device to connect its USB-C input port to the wall charger included with your USB-C equipped laptop, to a USB-C car charger, or to a 2.4V USB-A wall charger.

- powerstation plus mini battery: up to 12W
- powerstation plus and powerstation plus XL batteries: up to 15W



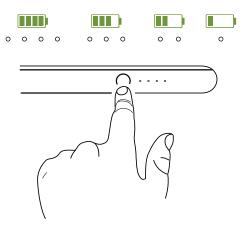
Priority+ pass-through charging

When you're recharging your **powerstation** plus battery, Priority+ pass-through charging provides power to devices connected to the battery's USB-C output connector first, before the **powerstation** plus battery starts to recharge.



Checking your powerstation plus battery's charging status

Press the status button on your **powerstation** plus battery and the status LEDs will indicate its charge level. Four LEDs means that the **powerstation** plus battery is fully charged, while one LED means that it's almost empty. Know before you go!



Taking care of your powerstation plus battery

- Keep your powerstation plus battery dry and away from moisture and corrosive materials.
- Do not clean your powerstation plus battery with harsh chemicals, soaps or detergents. Just wipe the case with a soft, water-dampened cloth.
- Make sure the powerstation plus battery's USB ports do not become contaminated with lint or other debris. Use a canned-air type of product periodically to ensure that the port openings are clear.
- Recharge your powerstation plus battery once every three months when not in use. If you plan on putting it away, fully charge it first (so that pressing the status button lights all 4 charge status LEDs).

Warranty

At mophie, we are dedicated to making the best quality products we can. To back this up, this product is warranted for 2 years from date of purchase. This warranty does not affect any statutory rights that you may be entitled to. Keep a copy of your purchase receipt as proof of purchase. Be sure to register your product at mophie.com. Failure to register your product and/or provide proof of purchase may void the warranty.

Exclusions & limitations

Except for the limited warranty expressly set forth or to the extent restricted or prohibited by applicable law, mophie expressly disclaims any and all other warranties express or implied, including any warranty of quality, merchantability, or fitness for a particular purpose, and you specifically agree that mophie shall not be liable for any special, incidental, indirect, punitive, or consequential damages for breach of any warranty of any type on any mophie product. In addition to and without limiting the generality of the foregoing disclaimers, the limited warranty does not, under any circumstances, cover the replacement or cost of any electronic device or personal property inside or outside of the mophie product.

Customer service

Telephone: 1-888-8mophie International: +1 (269) 743-1340 Web: www.mophie.com/cs

Warning

Read all instructions and warnings prior to using this product. Improper use of this product may result in product damage, excess heat, toxic fumes, fire or explosion, for which damages you ("Purchaser"), and not mophie IIc ("Manufacturer") are responsible.

- Before using your powerstation plus battery for the first time, fully charge it (so that pressing the charge status button lights all 4 charge status LEDs).
- Do not store device in high-temperature environment, including heat caused by intense sunlight or other forms of heat. Do not place device in fire or other excessively hot environments.
- Be cautious of excessive drops, bumps, abrasions, or other impacts to this device. If there is any damage to the device such as dents, punctures, tears, deformities, or corrosion due to any cause, discontinue use. Contact Manufacturer or dispose of it in an appropriate manner at your local battery-recycling center.
- The **powerstation** plus battery should be operated only in open-air conditions. It should not be operated in an enclosed, unventilated space such as a carrying bag, pocket or purse. Failure to follow these instructions may cause damage to the **powerstation** plus battery by overheating.
- Do not disassemble this device or attempt to re-purpose or modify it in any manner.
- Do not attempt to charge this device using any method, apparatus, or connection other than the device's USB connector. For questions or instructions for the various ways to charge the

- device refer to the *Charging Your powerstation plus Battery* section of this manual.
- Do not attempt to replace any part of this device.
- If this device is intended by Purchaser to be used by a minor, purchasing adult agrees to provide detailed instructions and warnings to any minor prior to use. Failure to do so is sole responsibility of purchaser, who agrees to indemnify Manufacturer for any unintended use/misuse by a minor.
- All products have gone through a thorough quality assurance inspection. If you find that your device is excessively hot, is emitting odor, is deformed, abraded, cut or is experiencing or demonstrating an abnormal phenomenon, immediately stop all product use and contact Manufacturer.
- Never dispose of batteries in the garbage. Disposal of batteries in the garbage is unlawful under state and federal environmental laws and regulations. Always take used batteries to your local battery-recycling center.

Legal

This product is meant for use only in conjunction with the appropriate device. Please consult your device packaging to determine whether this product is compatible with your particular device.

Manufacturer is not responsible for any damages to any device incurred through the use of this product.

Manufacturer shall not in any way be liable to you or to any third party for any damages you or any third party may suffer as a result of use, intended or unintended, or misuse of this product in conjunction with any device or accessory other than the appropriate device for which this product is designed. Manufacturer will not be responsible for any damages you or any third party may suffer as a result of misuse of this product as outlined above. If you are responsible for product use with an unintended device and damages result from such use, you agree to indemnify Manufacturer for any resulting injuries to any third part(ies).

mophie, powerstation, Power for All, Priority+, Stay Powerful, the five-circles design, and the mophie logo are trademarks of mophie inc. Lightning is a trademark of Apple Inc. All rights reserved. Patents: mophie.com/patents.

This device complies with part 15 of the FCC Rules and RSS-Gen of IC Rules. Operation is subject to the following two conditions: (1) This device may not cause harmful interference, and (2) this device must accept any interference received, including interference that may cause undesired operation.

NOTE: This equipment has been tested and found to comply with the limits for a Class B digital device, pursuant to part 15 of the FCC Rules. These limits are designed to provide reasonable protection against harmful interference in a residential installation. This equipment generates, uses, and can radiate radio frequency energy and, if not installed and used in accordance with the instructions, may cause harmful interference to radio communications. However, there is no guarantee that interference will not occur in a particular installation.

If this equipment does cause harmful interference to radio or television reception, which can be determined by turning the equipment off and on, the user is encouraged to try to correct the interference by one or more of the following measures:

- Reorient or relocate the receiving antenna.
- Increase the separation between the equipment and receiver.
- Connect the equipment into an outlet on a circuit different from that to which the receiver is connected.
- Consult the dealer or an experienced technician for help.

CAUTION: To comply with the limits of the Class B digital device, pursuant to Part 15 of the FCC Rules, this device must be used with certified peripherals and shielded cables. All peripherals must be shielded and grounded. Operation with non-certified peripherals or non-shielded cables may result in interference to radio or reception.

MODIFICATION: Any changes or modifications of this device could void the warranty.

This device CONFORMS TO UL STD 60950-1 CERTIFIED TO CSA STD NO. 60959-1, CONFORMS TO UL STD. 2054.

WEEE STATEMENT: Waste electrical products should not be disposed of with household waste. All electronic products with the WEEE logo must be collected and sent to approved operators for safe disposal or recycling. Please recycle where facilities exist. Many electrical/electronic equipment retailers facilitate "Distributor Take-Back scheme" of household WEEE. Check with your Local Authority or retailers for Designated Collection Facilities (DCF) where consumers may dispose of their WEEE free of charge.

STAY POWERFUL*